Looking for more information?

Find everything you need to know at www.baileyofbristol.co.uk





























We hope you'll **love** motorhome holidays as much as we do!



Wonderful MEMORIES start here.

Memories begin with Bailey	2
Advance	4
Autograph	16
A pleasure to drive	2
Which motorhome suits you?	3
A little bit about Bailey	3
Tested to the limit	3
Manufacturing in Bristol	3
Alu-Tech means you can	3
Bailey parts and accessories	4
How to buy a Bailey	4
Join the club	4







Getting way off the beaten track

Memories are what make life worth living. And with a Bailey motorhome, you're free to get out and discover new memories whenever you like. Whatever the time of day, whatever the weather, wherever you are, the world is waiting for you. You could be making some extra special memories very soon...



Feeling as free as a bird.

When you realise you don't need to follow the map, but just go where the road takes you, pulling over on the way for the obligatory ice cream! Then you arrive at a magical destination that you weren't expecting at all. Every moment in a Bailey motorhome becomes a memory to look back on.



ADVANCE

Freedom means being able to explore without being tied down. To go anywhere and everywhere whenever you want, without anything to hold you back. That's the freedom that the all-new Bailey Advance brings you – the liberty to travel to every corner of the country and beyond.

Make

MeMories

that last in the

NEW Bailey Advance.

Imagine getting out there and going truly off the map. Whether it's a seaside holiday, city break or you're braving the elements out in the countryside, the Advance is large enough for you to take everything you need, while small enough to manoeuvre through the country lanes and city roads alike.

Once you've enjoyed the great outdoors, there's a great indoors to come back to, warm and welcoming with a fully equipped kitchen and washroom.





Whether you've done it before, or you're new to motorhome holidays, there's no better way to introduce yourself to the true freedom of the open road, than the Bailey Advance.

With comfort and convenience aplenty, you'll wonder how you ever travelled any other way. From design touches like LED over locker lighting, Italian design locker doors and the stunning sky view window, the Advance takes style to the next level.



NEW LED over locker lighting



Heki roof lights throughout



NEW Italian design locker doors with a high gloss finish and wide domestic style handles



NEW 'Eucalyptus' furniture finish



80AH leisure battery, to give greater independence away from mains power



NEW Double glazed opening sky view over cab window with blind













All the comforts of home on the road.

With the fully equipped washroom and kitchen, cosy beds, lounge and dining area, you'll want for nothing, except to holiday in your Advance time and time again! It's the thoughtful finishing touches like the granite effect shower cubicle, stainless steel sink and handy cab storage pockets that make all the difference.



NEW Fully equipped washroom with fully lined granite stone effect shower cubicle



NEW Design over cab storage pockets



NEW Stainless steel 800 watt microwave oven



NEW Thetford Triplex combination oven and grill with 3 burner hob



NEW Concertina cab blinds



Drop down bed (model specific)



66 Soaking up 4 A OULS Landing SCENERY FROM COAST to city. 9







NEW Air conditioning



NEW Cruise control



Great drivability with AL-KO AMC chassis



NEW Directional spot lights with USB sockets



Fully adjustable upholstered driver and passenger seats



NEW 'Hampstead' soft furnishings



95 litre on-board fresh water tank



NEW Truma combi 4E heating system





PEUGEOT BOXER CAB

- Peugeot fully compliant Euro 6 Boxer Cab supplied with a 3 year / 100,000 mile warranty & 36 months Peugeot European assist cover
- Peugeot 2.0 Blue Hdi (High Pressure Direct Injection) 130 BHP engine Engine immobiliser with 6-speed manual gear box
- 'Glacier' white cab with colour coded bumpers
- Premium branded tyres with tyre pressure sensors
- Remote central locking for cab door
- Electric cab windows & heated wing mirrors with direction indicators **NEW** Concertina windscreen and side window blinds

- **NEW** Battery isolator
- Variable power steering
- **NEW** Electronic Stability Program (ESP)
- Anti-lock braking system (ABS)
- **NEW** Cab air conditioning and cruise control
- **NEW** Driver and front passenger airbags
- **NEW** Fully upholstered driver and passenger Captain's seats with twin armrests and integrated headrests

- **NEW** DAB Radio with Bluetooth connectivity
- **NEW** DAB Antenna mounted in passenger door mirror
- Two 12v sockets and USB connection point in storage locker
- Twin cup holders
- **NEW** Design over cab storage pockets

CONSTRUCTION

- Ultra-low profile AL-KO AMC Chassis
- AL-KO AMC Chassis prepared for towbar fitment
- Alu-Tech bodyshell habitation area
- Supplied with a 6-year transferable bodyshell integrity warranty and a 3-year transferable manufacturer's components warranty*
- 4-year transferable extension to bodyshell integrity warranty available as a cost option (making 10 years in total)*
- 3-year transferable extension to manufacturer's component warranty available as a cost option (making 6 years in total)*
- BS EN-1646-1 Grade III classification for heating and thermal insulation
- European Whole Vehicle Type Approval
- Structural interlocking aluminium extrusion external framework with no external fixing points for additional strength and rigidity
- Upper body panels manufactured using superior bead application laminating technology for a stronger more consistent bond
- Upper body panels built using a timber free construction, incorporating a composite plastic internal skeleton, a high density polystyrene insulation and a GRP inner wall lining
- Upper body panels cloaked in a single sheet impact resistant GRP outer skin for extra durability
- Strengthened floor panel with GRP underside protection

EXTERIOR FEATURES

- **NEW** Single piece highline rear bumper
- **NEW** Design rear light clusters
- **NEW** Side skirts
- **NEW** Door and wheel spats
- Dometic slim line flush fit habitation door with a gas-strut assisted mechanism for smooth operation
- **NEW** Low level door step with non-slip mat and grab handle (model specific)
- **NEW** Design aerodynamically profiled double glazed Polyplastic opening windows throughout
- **NEW** Double glazed opening sky view over cab window with blind
- Mini Heki roof light located over front lounge and kitchen (model specific)
- Midi Heki roof light located over rear lounge or bedroom
- Retractable flyscreens and blinds to all principal windows
- Splash proof retractable blinds for kitchen and washroom windows
- Centrally mounted exterior gas locker compartment
- Propane/Butane en-route gas 30mb regulator in gas locker compartment



- Underbed storage area with exterior access door (74-2, 74-4, 76-2, 76-4)
- Underbunk storage area with exterior access door (66-2)
- Exterior 230v power inlet
- **NEW** Fixing points for rear mounted cycle rack
- Diffuser at base of rear bumper for optional towbar fitment

*Terms and conditions apply. Please visit www.baileyofbristol.co.uk for more information.



FURNITURE AND SOFT FURNISHINGS

- **NEW** Bailey 'Eucalyptus' furniture finish
- **NEW** Contemporary Italian design high gloss dual finish overhead lockers with wide domestic style handles
- **NEW** design aircraft style overhead locker system with split level storage and domestic metal hinges
- **NEW** 'Basalt stone' finish kitchen and worktop laminate
- **NEW** Drop-down kitchen worktop extension (66-2, 74-2, 74-4, 70-6)
- **NEW** Domestic standard kitchen units featuring durable worktop surfaces and drawers with positive catches
- **NEW** Satin finish kitchen drawer fascias
- Premium quality fixtures and fittings in polished chrome finish
- Slide out bed boxes for easy bed make up (66-2, 74-2, 74-4, 76-2, 76-4
- Roller slat mechanism for easy bed make up (70-6)
- Sprung beech bed box tops for additional comfort
- Deep-fill bed boxes with enhanced storage capacity (66-2, 74-2, 74-4.
- Fixed double beds with gas strut assisted opening mechanism (74-2, 74-4, 76-2, 76-4)
- Automatically operated ceiling mounted drop down double bed with sprung base (70-6)
- Free standing table with dedicated storage (66-2, 74-2, 76-2)
- Wall mounted table with dedicated storage (74-4, 76-4, 70-6)
- **NEW** Foam filled upholstery with quality fabrics and high density filling
- Foam filled double bed mattresses (74-2, 74-4, 76-2, 76-4)
- Foam filled double bed mattress on a sprung base (70-6)
- **NEW** 'Hampstead' soft furnishings with two scatter cushions and co-ordinating curtains
- Textured finish durable floor vinyl
- **NEW** Split section loose fit drop in carpets (35oz pile density)



ELECTRICAL SYSTEM

- 80 ampere/hour premium leisure battery
- Dedicated under floor leisure battery storage locker
- **NEW** Electrical control panel with phone shelf
- 12v ambient and task lighting fittings throughout
- **NEW** Ambient over locker lighting
- 12v shower cubicle lighting
- 230v power supply with up to four interior sockets
- **NEW** up to eight USB sockets
- TV station with 230v/12v/aerial socket
- Domestic style consumer unit with dedicated access door
- Switch mode battery charger with 20 amp output
- RCD/MCD protection for mains electric system
- 25 metre mains connecting lead
- Pre-wired for satellite and aerial connection
- Pre-wired for rear view camera

WATER AND HEATING SYSTEMS

- NEW Truma combi 4E heating system with combined water and room heating
- **NEW** User-friendly digital control panel with adjustable fan and water boost functions
- **NEW** Dual fuel 4kw gas and 1.8kw electric power sources
- **NEW** Whale Hi-Flo on-board water pump
- Pressurised hot and cold fresh water system
- Rigid pipe waste plumbing system
- **NEW** 95 litre on-board fresh water tank with baffles and level sensor
- 93.5 litre external waste water tank with baffles and level sensor
- Thetford C-260 cassette toilet with integrated header tank • Shower with ceramic ball mixer tap and Ecocamel shower head

- **NEW** 'Granite stone' finish fully lined shower cubicle with concertina partition door (66-2, 76-2, 76-4)
- **NEW** 'Granite stone' fully lined shower wet room with partition curtain (74-2, 74-4, 70-6)

ADVANCE

- Washroom hand basin with ceramic ball mixer tap (66-2)
- **NEW** Design washroom basin with ceramic ball mixer tap (74-2, 74-4, 76-2, 76-4, 70-6)



(O) KITCHEN EQUIPMENT

- **NEW** Dometic 95 litre refrigerator with detachable freezer compartment
- **NEW** Thetford Triplex combination oven and grill with 3 burner hob
- **NEW** Glass heat shield (70-6)
- **NEW** Stainless steel 800 watt microwave oven
- **NEW** Stainless steel square kitchen sink with mixer tap, washing up bowl, drainer and chopping board



SAFETY AND SECURITY

all designated travelling seats (74-4, 76-4, 70-6)

- AL-KO outriggers fitted to AMC Chassis for enhanced floor strength
- 3-point seat belts on all designated travelling seats (74-4, 76-4, 70-6)
- Steel frame seat base supports for all travelling seats (74-4, 76-4, 70-6) • Steel framed seat base tops with Velcro base cushion fastenings for
- Steel framed structural bulkhead to support rear-facing designated travelling seats (70-6)
- 'Fix and Go' tyre repair kit
- Smoke alarm and carbon monoxide alarm

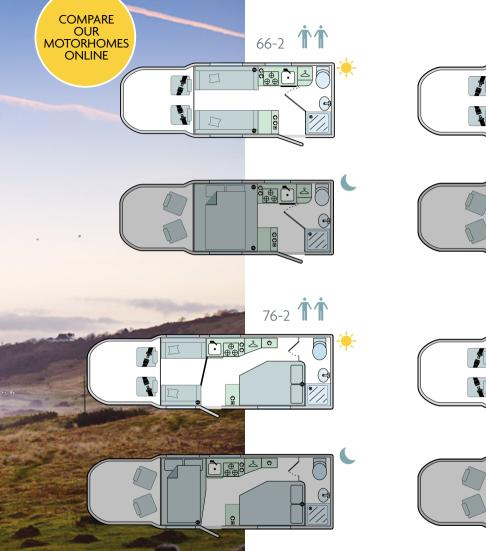


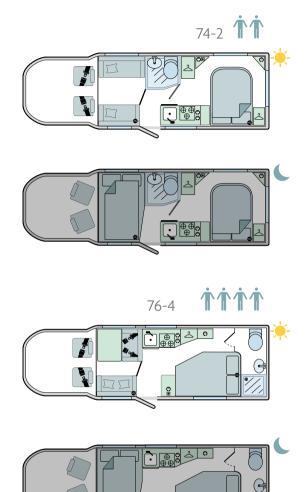
OPTIONAL UPGRADES

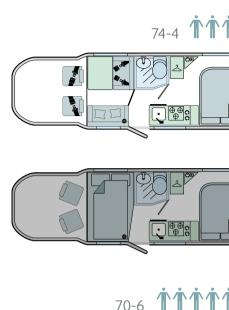
• Bespoke motorhome bedding sets to co-ordinate with soft furnishings (model specific)

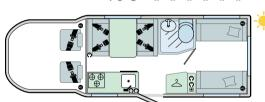
PAGE 12 www.baileyofbristol.co.uk www.bailevofbristol.co.uk PAGE 13

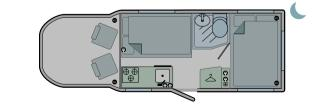
70-6	
130bhp/1997cc	
130bhp @ 3750rpm	
350Nm @ 1750rpm	The same of the sa
Low Profile	
AL-KO AMC	-
3	
6	_
6	
6.955m/22'10"	
2.489m/8'2"	
2.280m/7'6"	
2.755m/9'0"	
215/70 R15 CP LI109R	
3500kg/68.9cwt	Managinal
2890kg/56.9cwt	-
610kg/12.0cwt	
2000kg	
5500kg	Annual State
95L	
93.5L	
2 x 6kg	
-	
-	
1.82m x 1.01m (6'0" x 3'4")	
1.53m x 2.09m (5'0" x 6'11")	
1.81m x 1.21m (5'11" x 4'0")	











66-2

130bhp/1997cc

130bhp @ 3750rpm

350Nm @ 1750rpm

Low Profile

AL-KO AMC

6.644m/21'8"

2.489m/8'2"

2.280m/7'6"

2.755m/9'0"

215/70 R15 CP LI109R

3500kg/68.9cwt

2700kg/53.1cwt

800kg/15.7cwt

95L

93.5L

2 x 6kg

7.41m x 1.84m (2'5" x 6'1")

7.41m x 1.84m (2'5" x 6'1")

2.09m x 1.84m (6'10" x 6'1")

Peugeot Engine

Engine Power

Engine Torque

Thermal Insulation Grade Designated Travelling Seats

Overall Body Length

Overall Cab Width[^]

Total User Payload

Gross Train Weight

Fresh Water Tank

Waste Water Tank Gas Locker Capacity**

N/S Front Single[†]

O/S Front Single[†]

Drop Down Double***

PAGE 14 www.baileyofbristol.co.uk

ront Double

Rear Double[†]

Max Rec. Braked Trailer Weight 2000kg

Overall Height

Tyre Sizes

MTPLM

MRO

Overall Habitation Width*

Roof Profile

Chassis

Berths

74-2

130bhp/1997cc

130bhp @ 3750rpm

350Nm @ 1750rpm

Low Profile

AL-KO AMC

7.397m/24'3"

2.489m/8'2"

2.280m/7'6"

2.755m/9'0"

215/70 R15 CP LI109R

3500Kg/68.9cwt

2805kg/55.2cwt

695kg/13.7cwt

2000kg

5500kg

95L

93.5L

2 x 6kg

76-2

130bhp/1997cc

Low Profile

AL-KO AMC

7.604m/24'11"

2.489m/8'2"

2.280m/7'6"

2.755m/9'0"

215/70 R15 CP LI109R

3500kg/68.9cwt

2800kg/55.1cwt

700kg/13.8cwt

2000kg

5500kg

95L

93.5L

2 x 6kg

130bhp @ 3750rpm

350Nm @ 1750rpm

74-4

130bhp/1997cc

130bhp @ 3750rpm

350Nm @ 1750rpm

Low Profile

AL-KO AMC

7.397m/24'3"

2.489m/8'2"

2.280m/7'6"

2.755m/9'0"

215/70 R15 CP LI109R

3500kg/68.9cwt

2850kg/56.1cwt

650kg/12.8cwt

2000kg

5500kg

95L

93.5L

2 x 6kg

76-4

130bhp/1997cc

130bhp @ 3750rpm

350Nm @ 1750rpm

Low Profile

AL-KO AMC

7.604m/24'11"

2.489m/8'2"

2.280m/7'6"

2.755m/9'0"

215/70 R15 CP LI109R

3500kg/68.9cwt

2845kg/56.0cwt

655kg/12.9cwt

2000kg

5500kg

95L

93.5L

2 x 6kg

4



Autograph

We want every moment of your time away from home to be unforgettable. And with the Bailey Autograph, we've made sure that everything is in place to help you create memories to treasure.

LIMIT

From the sheer pleasure of driving such a responsive and powerful engine, to the convenience of having everything you need for your holiday easily at hand, the Autograph has been designed with the end user in mind.

Whether you're revisiting some favourite corners of the country, exploring pastures new, or even travelling abroad, in an Autograph you'll take all your home comforts with you and make your home wherever you go.











True luxury is having all the comfort and technology you need, with the space to enjoy it. The ingenious design throughout the Autograph interior creates a real feeling of space and light, without compromising one inch on the home comforts.

From the fully adjustable, upholstered driver and passenger captain's seats to the Alde programmable heating system, we've made sure to surround you in comfort. And with features like a Truma 100W solar panel and a Fiamma F45S wind-out awning, Autograph comes fully equipped with everything you need to make memories aplenty.



'Mendip Ash' furniture finish



Drop-down kitchen worktop extension (model specific)



NEW ceiling mounted pull down hanging rail (model specific)



Fully sealed shower cubicle



Heki roof lights throughout



NEW Alloy wheels as standard



PAGE 18 www.baileyofbristol.co.uk

Go to: www.baileyofbristol.co.uk





With sleek, contemporary cabinetry and plush furnishings and upholstery throughout, the Autograph is a space you're going to want to spend a lot of time in. So we've made sure you've got everything you need to make every moment magical.

This is our flagship motorhome, so we've pushed the boat out to include a huge range of luxury features as standard. Whether you're grabbing a well-earned weekend break, or you're off on a once-in-a-lifetime adventure, the Autograph comes packed with everything you need to travel well.





Basalt stone finish, self healing worktop

Opaque white kitchen drawer fascias

Dometic 145 litre tower refrigerator

Stainless steel square kitchen sink

Fiamma F45S wind-out awning

Fully adjustable upholstered driver and passenger seats

Peugeot Sat Nav system



Autograph













High gloss dual finish overhead lockers

Avtex 18.5" HD digital TV with DVD/CD player



Ergonomic rear travel seats (model specific)

www.baileyofbristol.co.uk PAGE 23

VEHICLE CONSTRUCTION

PEUGEOT BOXER CAB

- Peugeot fully compliant Euro 6 Boxer Cab supplied with a 3-year/100,000 mile warranty and 36 months Peugeot European
- Peugeot 2.0 Blue Hdi (High Pressure Direct Injection) 160bhp engine with 6-speed manual gear box
- 'Glacier' white cab with colour coded bumpers
- **NEW** Allov wheels as standard with premium branded tyres and tyre pressure sensors
- Remote central locking for cab and habitation door
- **NEW** Battery isolator
- Electric cab windows and heated wing mirrors with direction indicators
- Variable power steering
- Electronic Stability Program (ESP)
- Anti-lock braking system (ABS)
- Engine immobiliser
- Cab air conditioning and cruise control
- Driver and front passenger airbags
- Fully adjustable upholstered driver and passenger Captain's seats with twin armrests and integrated headrests
- **NEW** Peugeot Sat Nav system
- Concertina windscreen and side window blinds
- DAB Radio with Bluetooth connectivity and 2 door speakers
- Two 12v sockets and USB connection point in storage locker
- Twin cup holders

CONSTRUCTION

- Ultra-low profile AL-KO AMC Chassis
- AL-KO AMC Chassis prepared for towbar fitment
- Alu-Tech bodyshell habitation area
- Supplied with a 6-year transferable bodyshell integrity warranty and a 3-year transferable manufacturer's components warranty*

- 4-year transferable extension to bodyshell integrity warranty available as a cost option (making 10 years in total)*
- 3-year transferable extension to manufacturer's component warranty available as a cost option (making 6 years in total)*
- BS EN-1646-1 Grade III classification for heating and thermal insulation
- European Whole Vehicle Type Approval
- Structural interlocking aluminium extrusion external framework with no external fixing points for additional strength and rigidity
- Upper body panels manufactured using superior bead application laminating technology for a stronger more consistent bond
- Upper body panels built using a timber free construction. incorporating a composite plastic internal skeleton, a high density polystyrene insulation and a GRP inner wall lining
- Upper body panels cloaked in a single sheet impact resistant GRP outer skin for extra durability
- Strengthened floor panel with GRP underside protection

EXTERIOR FEATURES

- 'Aero Style' rear bumper and light pillars with LED road lights
- Fiamma F45S wind-out awning
- Dometic slim line flush fit habitation door with window, blind and bin plus a gas-strut assisted mechanism for smooth operation
- Dometic pleated full length door flyscreen
- Low level door step with non-slip mat and grab handle (model specific)
- Double glazed windows throughout
- Double glazed opening sky view over cab window with blind
- Large Heki roof light over front lounge (model specific) and kitchen
- Large Heki roof light located over rear lounge or bedroom
- Pleated flyscreens and night blinds to all principal windows
- Splash proof roller blinds for kitchen window
- Centrally mounted exterior gas locker compartment with flush fit double seal exterior locker door featuring heavy duty handles, two compression locks and retaining clip

- Propane/Butane en-route gas 30mb regulator mounted in gas locker compartment
- Underbed storage area with flush fit double seal exterior access door with two compression locks and retaining clip (75-2, 75-4)
- Through-boot storage area with flush fit double seal exterior access door with two compression locks and retaining clip plus one 230v socket and dedicated light (79-4, 79-4T)
- Through-boot storage area with flush fit large double seal exterior access door with two compression locks and retaining clip (79-6)
- Exterior 230v power inlet
- Exterior gas BBQ point
- Vision Plus satellite connection provision
- Fixing points for rear mounted cycle rack
- Diffuser at base of rear bumper for optional towbar fitment



INTERIOR FEATURES

- **FURNITURE AND SOFT FURNISHINGS** • Bailey 'Mendip Ash' furniture finish
- Contemporary design high gloss dual finish overhead lockers
- Satin finish soft-close drawers with push button handles in kitchen
- Satin finish locker doors and vanity units in washroom
- 'Aero Style' overhead locker system with split level storage, gas struts, domestic style metal hinges and push open locker doors
- Electrical control panel interface with USB socket and NEW phone shelf (68-2, 75-2, 75-4, 79-4, 79-4T)
- Basalt stone finish kitchen and washroom worktop laminate
- Drop-down kitchen worktop extension (75-2, 79-4, 79-4T, 79-6)
- Dometic standard kitchen units featuring durable worktop surfaces and heavy duty drawers with positive catches
- **NEW** Opaque white kitchen drawer fascias
- Premium quality fixtures and fittings in brushed steel finish
- Slide out bed boxes for easy bed make up



- Sprung beech bed box tops for additional comfort
- Drop down flaps on front bed box fascias (75-2, 75-4, 79-6)
- Deep-fill bed boxes with enhanced storage capacity (79-6, 75-2, 75-4)
- Fixed double beds with gas strut assisted opening mechanism (75-2,75-4,79-4)
- Fixed single beds with gas strut assisted opening mechanism (79-4T)
- Ceiling mounted mechanically operated Alu-Line transverse drop down double bed with sprung base (79-6)
- Floor mounted table with dedicated storage (79-4, 79-4T)
- Wall mounted table with dedicated storage (75-4)
- Free standing and wall mounted table with dedicated storage (79-6)
- Free standing table with dedicated storage (75-2)
- Foam filled upholstery with quality fabrics and high density filling
- **NEW** Fibertek upholstery lining giving you 2x thickness for extra
- 'Grosvenor' soft furnishings with two scatter cushions, decorative window panels and roman window blinds
- Fully lined curtains in dedicated bedrooms (75-2, 75-4, 79-4, 79-4T)
- Textured finish durable floor vinyl
- Split section loose fit drop in carpets (50oz pile density)



ELECTRICAL SYSTEM

Truma 100 watt solar panel

- 110 ampere/hour premium leisure battery
- Dedicated under floor twin leisure battery storage locker

- Electrical control panel
- 12v ambient and task light fittings throughout
- Additional ambient over locker lighting
- Additional low level task lighting
- 12v shower cubicle lighting
- 230v power supply with up to eight new design interior sockets
- Up to three USB sockets
- Up to two TV stations with 230v/12v/aerial sockets
- **NEW** Avtex 18.5" HD Digital TV with DVD/CD Player as standard
- **NEW** Double arm swivel and tilt mount TV bracket as standard (79-4, 79-4T, 79-6)
- **NEW** 550 telescopic directional digital television aerial as standard
- Waeco reversing camera and screen
- Pre-wired for satellite
- Switch mode battery charger with 20 amp output
- RCD/MCD protection for mains electric system

WATER AND HEATING SYSTEMS

- Alde Hydronic Compact 3020 programmable radiator heating syste with combined water heating
- Touch screen user-friendly control panel
- Dual fuel 3.4 Kw gas and 3 Kw electric power sources
- Programmable daily timer
- Panel radiator in washroom
- Panel radiator in living area (79-4, 79-4T, 79-6)
- Whale Aqua smart II on-board water pump with Aquasource 'lay flat' Smoke alarm and carbon monoxide alarm filling pipe
- Pressurised hot and cold fresh water system and self-priming pump
- Rigid pipe waste plumbing system
- 93.5 litre external insulated water tank with baffles and level sensor
- Fresh water tank heater for winter protection and overflow
- 93.5 litre external waste water tank with baffles and level sensor

- 12v electric flush toilet with removable cassette on wheel
- Shower with ceramic ball mixer tap and Ecocamel shower head
- Fully sealed shower cubicle
- 'Granite stone' finish shower cubicle with concertina partition door
- Pedestal washroom hand basin with ceramic ball mixer tap
- **NEW** ceiling mounted pull down hanging rail (model specific)
- Retractable clothes line (model specific)



(IO) KITCHEN EQUIPMENT

- Dometic 145 litre tower refrigerator and detachable full width freezer compartment
- Thetford Duplex XL combined oven and grill with electronic ignition and flame failure device
- Thetford dual-fuel hob with electric hotplate and 3 gas burners
- Stainless steel 800 watt microwave oven
- Stainless steel square kitchen sink with swan-neck mixer tap, drainer and chopping board



(f) SAFETY AND SECURITY

- AL-KO outriggers fitted to AMC Chassis for enhanced floor strength
- Ergonomically shaped rear travel seats (75-4, 79-4, 79-4T, 79-6)
- Steel frame seat base supports for all travelling seats (75-4, 79-4, 79-4T, 79-6)
- Steel framed structural bulkhead to support rear-facing designated travelling seats (79-6)
- 'Fix and Go' tyre repair kit
- 3-point seat belts on all travelling seats



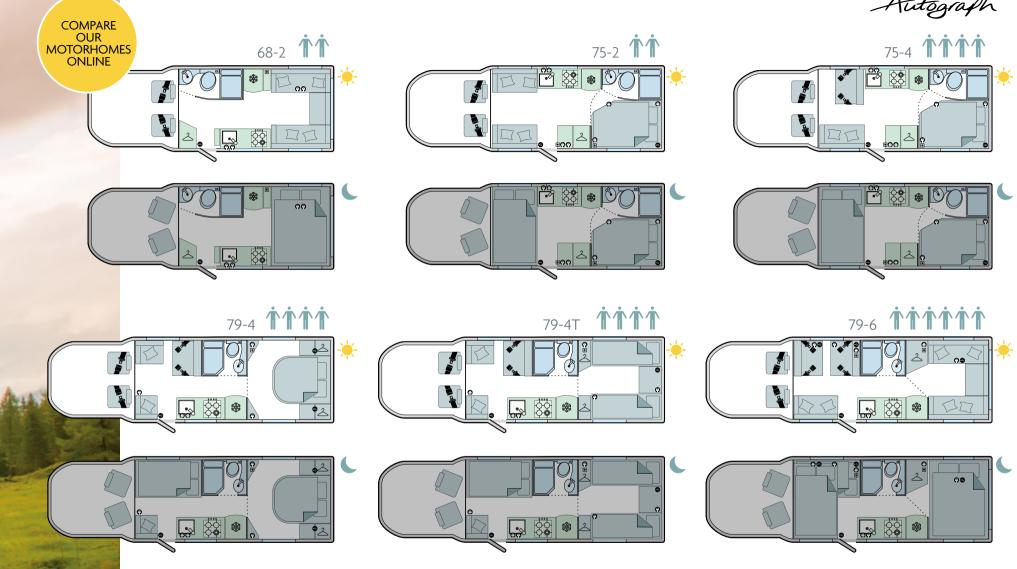
OPTIONAL EXTRAS

• Bespoke motorhome bedding sets to co-ordinate with soft furnishings (model specific)

*Terms and conditions apply. Please visit www.baileyofbristol.co.uk for more information.

PAGE 24 www.baileyofbristol.co.uk

	68-2	75-2	75-4	79-4	79-4T	79-6
Peugeot Engine	160bhp/1997cc	160bhp/1997cc	160bhp/1997cc	160bhp/1997cc	160bhp/1997cc	160bhp/1997cc
Engine Power	160bhp @ 3750rpm	160bhp @ 3750rpm	160bhp @ 3750rpm	160bhp @ 3750rpm	160bhp @ 3750rpm	160bhp @ 3750rpm
Engine Torque	350Nm @ 1750rpm	350Nm @ 1750rpm	350Nm @ 1750rpm	350Nm @ 1750rpm	350Nm @ 1750rpm	350Nm @ 1750rpm
Roof Profile	Low Profile	Low Profile	Low Profile	Low Profile	Low Profile	Low Profile
Chassis	AL-KO AMC	AL-KO AMC	AL-KO AMC	AL-KO AMC	AL-KO AMC	AL-KO AMC
Thermal Insulation Grade	3	3	3	3	3	3
Designated Travelling Seats	2	2	4	4	4	6
Berths	2	4	4	4	4	6
Overall Body Length	6.794m/22'3"	7.509m/24'7"	7.509m/24'7"	7.988m/26'3"	7.988m/26'3"	7.988m/26'3"
Overall Cab Width [^]	2.489m/8'2"	2.489m/8'2"	2.489/8'2"	2.489m/8'2"	2.489m/8'2"	2.489m/8'2"
Overall Habitation Width*	2.422m/7'11"	2.422m/7'11"	2.422m/7'11"	2.422m/7'11"	2.422m/7'11"	2.422m/7'11"
Overall Height	2.769m/9'1"	2.782m/9'2"	2.782m/9'2"	2.769m/9'1"	2.769m/9'1"	2.769m/9'1"
Fitted Awning Length	3.5m	4m	4m	4.5m	4.5m	4.5m
Tyre Sizes	215/70 R15 CP LI109R	215/70 R15 CP LI109R	215/70 R15 CP L1109R	215/70 R15 CP L1109R	215/70 R15 CP LI109R	225/75 R16 CP 116/114 Q M+S
MTPLM	3500Kg/68.9cwt	3500Kg/68.9cwt	3500Kg/68.9cwt	3850Kg/75.8cwt	3850Kg/75.8cwt	4250Kg/83.7cwt
MRO	3049kg/60cwt	3185kg/62.7cwt	3145kg/61.9cwt	3366kg/66.3cwt	3392kg/66.8cwt	3457kg/68.0cwt
Total User Payload	451kg/8.9cwt	315kg/6.2cwt	355kg/7.0cwt	484kg/9.5cwt	458kg/9.0cwt	793kg/15.6cwt
Max Rec Braked Trailer Weight	2000kg	2000kg	2000kg	1650kg	1650kg	1750kg
Gross Train Weight	5500kg	5500kg	5500kg	5500kg	5500kg	6000kg
Fresh Water Tank	93.5L	93.5L	93.5L	93.5L	93.5L	93.5L
Waste Water Tank	93.5L	93.5L	93.5L	93.5L	93.5L	93.5L
Gas Locker Capacity**	2 x 6Kg	2 x 6Kg	2 x 6Kg	2 x 6Kg	2 x 6Kg	2 x 6Kg
Front Double [†]	-	2.15m x 1.30m (7'1" x 4'3")	2.15m x 1.28m (7'1" x 4'2")	1.70m x 1.02m (5'7" x 3'4")	1.70m x 1.02m (5'7" x 3'4")	1.70m x 1.02m (5'7" x 3'4")
Rear Double [†]	2.12m x 1.56m (6'11" x 5'1")	1.90m x 1.30m (6'3" x 4'3")	1.90m x 1.30m (6'3" x 4'3")	1.90m x 1.40m (6'3" x 4'7")	-	2.12m x 1.58m (6'11" x 5'2")
Rear N/S Single [†]	-	-	-	-	1.92m x 0.76m (6'3" x 2'6")	-
Rear O/S Single [†]	-	-	-	-	1.84m x 0.76m (6'0" x 2'6")	-
Drop Down Double***	-	-	-	-	-	2.01m x 1.25m (6'7" x 4'1")







A **pleasure** TO DRIVE



At Bailey we never compromise on comfort. So our motorhome cabs are as comfortable as the living space behind them. Each vehicle in the range is powered by a 2.0 Blue Hdi 130bhp or 160bhp engine, along with a 6-speed manual gearbox. That means powerful performance for the journey and easy handling for you.

This is a cab where you can feel safe and secure, thanks to features such as driver and front passenger airbags, tyre pressure sensors and anti-lock braking system. In addition, it's now more comfortable than ever; cab air conditioning and cruise control, fully adjustable driver and passenger Captain's seats and twin cup holders give you that degree of luxury. Add to that the AL-KO AMC chassis (creating a low centre of gravity for easier handling and more efficient braking) and the Advance and Autograph are a true joy to drive.







PAGE 28 www.baileyofbristol.co.uk

Choices, choices WHICH MOTORHOME Our handy comparison table helps you choose the right model, to make wonderful memories that last a lifetime.

ADVANCE

EXTERNAL FEATURES

Alu-Tech bodyshell construction with GRP outer skin Premium branded tyres with pressure sensors Ultra low profile AL-KO AMC Chassis

CAB FEATURES

Peugeot Euro 6 Boxer Cab

Peugeot 2.0 Hdi 130bhp engine

Anti-lock braking system (ABS) Electronic Stability program (ESP) Driver and passenger airbag Cab air conditioning and cruise control Fully adjustable upholstered driver and passenger Captain's seats Concertina windscreen and side window blinds DAB Radio with Bluetooth connectivity

INTERNAL FEATURES

80 Ah premium leisure battery 95 litre onboard fresh water tank 93.5 litre external waste water tank Truma Combi 4E heating system Dometic 95 litre refrigerator and detachable full width freezer compartment Stainless steel 800 watt microwave oven Thetford Triplex combination oven and grill Thetford 3-burner gas hob incorporating flush fitting glass hinged lid Up to four 230v sockets Up to eight USB sockets



Alu-Tech bodyshell construction with GRP outer skin

Premium branded tyres with pressure sensors

Ultra low profile AL-KO AMC Chassis

15" or 16" alloy wheels (model specific)

Fiamma F45S aero style awning

Truma 100 watt solar panel

Exterior gas BBQ point

CAB FEATURES

Peugeot Euro 6 Boxer Cab

Peugeot 2.0 Blue Hdi 160bhp engine

Anti-lock braking system (ABS)

Electronic Stability program (ESP)

Driver and passenger airbag

Cab air conditioning and cruise control

Fully adjustable upholstered driver and passenger Captain's seats

Concertina windscreen and side window blinds

DAB Radio with Bluetooth connectivity

Peugeot Sat Nav system

Waeco reversing camera and screen

INTERNAL FEATURES

110 Ah premium leisure battery

93.5 litre external fresh water tank

93.5 litre external waste water tank

Alde programmable radiator heating system

Dometic 145 litre tower refrigerator and detachable full width freezer compartment

Stainless steel 800 watt microwave oven

Thetford Duplex XL combination oven and grill

Thetford 3-burner gas hob incorporating flush fitting glass hinged lid with electric hotplate

Up to eight 230v sockets

Up to three USB sockets

Avtex 18.5" HD Digital TV with DVD/CD player

Digital TV aerial and TV bracket



PAGE 30 www.baileyofbristol.co.uk

A LITTLE BIT ABOUT BAILEY

It's a big family adventure that's been going for 70 years!

We're very excited to be celebrating our 70th Birthday. We've come a very long way since 1948 and are delighted to say that we're still a family run business. Needless to say, we're constantly investing in better ways to manufacture the caravans and motorhomes you love so you can create some really special memories. Here's to the next 70 years!

The Bailey journey began in 1948, when

Martin Bailey built caravans in his garage in

South Bristol. His first caravans struck a chord

with holidaymakers across the UK and Bailey

became a thriving family-run business.

Since those early days, we've helped tens of thousands of families get out there and create some lasting memories to treasure, and now we're delighted to be celebrating our 70th Birthday!

All these years on, Bailey is still a family business, run by people that are equally as passionate about helping to create the perfect holiday for you.


Through our wealth of experience in caravan production and design, we're inspiring a whole new generation of people to make memory after memory in our vehicles.





70 wonderful YEARS...

We've come a long way since 1948, and to celebrate we've compiled a showcase of beautiful archive imagery from 1948 to the present day.




Browse through 70 years of Bailey or **download your very own copy** at www.baileyofbristol.co.uk/70-years-of-innovation

PAGE 32 www.baileyofbristol.co.uk PAGE 33



We are passionate about the performance of our products, which is why we go to great lengths to ensure that every aspect of their design is thoroughly evaluated before they go on sale. By concentrating on fewer but more significant new product launches we can push our vehicles harder, further and longer during the assessment process, allowing us to continually set industry performance standards.

All new ranges, for example, are subjected to cold chamber testing in temperatures as low as -15 degrees centigrade where, working with our heating system suppliers, we achieve the best possible results in thermal insulation classification.



Full structural evaluations are carried out when required through a series of accelerated life tests at the international renowned Millbrook Proving Ground. This creates conditions far in excess of what a motorhome is likely to encounter in its lifetime, to ensure that everything is up to the task when the vehicle is in use.

Simulated track testing is one thing, but we believe that nothing actually beats putting your products through their paces. That's why in 2017 we embarked on a marathon endurance test, taking two caravans and a motorhome on a 5,000-mile trip to Northern Finland inside the Arctic Circle. They took everything in their stride, proving that they are genuine 'go anywhere' and 'do anything' vehicles.



Crash testing

Safety considerations are of paramount importance in any new vehicle design, which, in an industry first, is why Bailey decided to carry out a series of simulated crash tests on its original motorhome prototypes. Again using the facilities at Millbrook the results of these trials prompted design changes to the vehicle floor and furniture to enhance passenger protection. Included now as standard on every Bailey motorhome these unique features make our vehicles some of the safest available today.

PAGE 34 www.baileyofbristol.co.uk www.baileyofbristol.co.uk PAGE 35

MANUFACTURING IN BRISTOL We're leading the way



Our on-site replenishment centre.



We're proud to have the UK's only mechanised assembly line.

At Bailey, we are one big family. We have been building Bailey leisure vehicles here in South Bristol since 1948 and are now very much part of the local community. The majority of our employees live nearby and have been with us for a long time (average length of service is actually 12 years). As a result, our workforce possess the necessary skills and experience to successfully manufacture a complex range of caravans and motorhomes in the same plant. All full-time technicians are salaried to ensure everybody working here is focussed on quality as well as quantity.

Whilst a product is only as good as the people behind it, it is important that they have the tools to do the work required. Consequently, over the past twenty years in particular Bailey has invested heavily in its South Liberty Lane production facility, to the extent that it is now widely regarded as one of the most advanced in Europe. Central to this was the installation of the UK's only mechanised assembly line, which improves both the speed and accuracy of the production process.

Not wishing to rest on our laurels however, we have recently taken the bold decision to completely re-develop our existing 14.5-acre site over the next five years to push UK leisure vehicle manufacturing to the next level. The relocation of our Parts Direct operation to North Bristol and our Large Panel Laminating Plant (where we produce the motorhome sides, ceilings and floors) to North Somerset means we have cleared the space for building work to begin. In 2016, phase one of the programme was completed with the construction of a purpose-built Replenishment Centre which allows us to house the thousands of components required to create our caravans and motorhomes under one roof.

Our Bailey Parts Direct operation is now located in North Bristol and is (we believe) the best of its kind.



Our Large Panel Laminating Plant has moved to North Somerset.



...that with this investment, along with the continued support of our loyal workforce, Bailey caravans and motorhomes will remain a familiar sight on parks and pathways across the country for seventy more years.

PAGE 36 www.baileyofbristol.co.uk

ALU-TECH MEANS YOU CAN



You can rely on our Alu-Tech technology.

The technology that helps create those special *Memories*

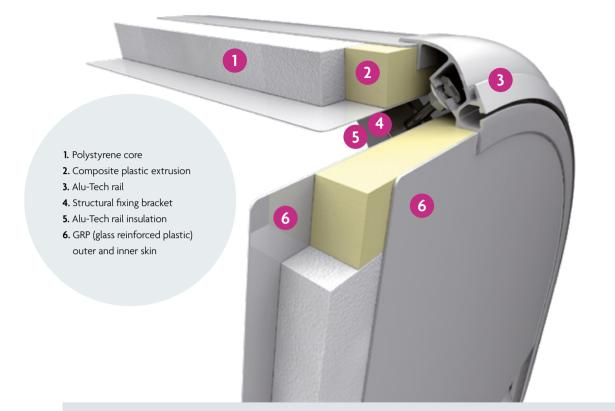


One of the most important developments in the recent history of leisure vehicle design happened nearly ten years ago when Bailey introduced their patented Alu-Tech construction system. Prior to this basic leisure vehicle design had not changed for three decades and whilst it had served us well in that period it was not without its drawbacks. Consequently, Bailey asked "is there a better way?"

The result of the most comprehensive development programme the industry has ever known, Alu-Tech heralded a completely new approach to bodyshell construction. Using a unique interlocking aluminium framework to clamp the body panels together, Bailey created a shell that was so much more robust and durable than anything that had gone before.

A significant reduction in the number of external joints and fixing points along with the use of timber-free components

in the upper bodyshell panels also provides greater protection against the elements. Whilst thicker, fuller insulated panels, cloaked in impact resistant GRP (Glass Reinforced Plastic) massively improves the thermal performance of the bodyshell making the motorhomes genuine four-season vehicles. And when you consider that all these benefits of ownership have been achieved without a weight or cost penalty you can begin to see why the Alu-Tech construction system is so unique.





To date, more than 50,000 Bailey leisure vehicles have been built with this fully patented technology and are currently being used and enjoyed around the world.



How is Alu-Tech better?

1. Increased strength and durability...

giving you greater protection against the elements to keep you comfortable, safe and secure all year round.

2. Improved insulation...

keeping you warmer in the winter and cooler in the summer allowing you to holiday wherever and whenever you want.

3. Improved protection...

greater resistance to the elements increases the longevity of the vehicle and provides additional peace of mind to the owner.

4. Lighter bodyshell...

making Bailey motorhomes accessible to a wider range of drivers and making it more economic to own.

5. Better balanced bodyshell...

makes the motorhome inherently more stable enabling it to take even the most demanding journeys in its stride.

6. Cost neutral improvements...

all of the benefits of Alu-Tech come at no extra cost to the customer.

PAGE 38 www.baileyofbristol.co.uk PAGE 39

BAILEY PARTS AND

ACCESSORIES



Be prepared for every journey.

Once you're the proud owner of a Bailey motorhome or caravan you might want to add your own finishing touches, like some kitchenware or a portable barbecue.

Our online shop is an open door to our aftersales service, allowing you to easily find exactly what you need. Search for specific parts by vehicle make and model and browse our expanded category range on our bespoke website. You can buy online 24/7, get your items delivered or opt for click and collect to your nearest store. You'll find a network of Prima shops across the country, from our flagship store in Bristol through to outlets at motorway service stations – very handy for when you're on your travels!

Everything you need for your caravan or motorhome is just a click away...

18,000+

Browse over 18,000 products Shop 24 hours a day,

Ż days a week





delivery available









PAGE 40 www.baileyofbristol.co.uk

HOW TO BUY A BAILEY...

Closer than you think.

The next step is to find out a little bit more. We have a network of approved retailers across the country that we trust to sell our motorhomes. We choose to work with partners who we believe to be the best, so by visiting your nearest Bailey retailer you can be sure you'll be talking to an expert.

Experience Bailey for yourself

There you'll be able to view a wide choice of both new and pre-owned Bailey motorhomes*, in which you can spend time in order to decide what model best suits your needs.

When it comes to making the final decision, there are various finance options available to you, in order to make your purchase more affordable. Feel free to ask at your local retailer if you'd like to know more.

> Your memories start here!

The Bailey warranty

When you're buying a new Bailey, your motorhome will come with all the reassurance of our manufacturer's warranty. Your motorhome's bodyshell is covered with a 6-year integrity warranty, while other parts and components are covered for up to 3 years**. Whether you're new to motorhomes or you're a seasoned traveller, that gives you some excellent peace of mind when you're out on the open road.

YOUR RETAILER ONLINE

TO FIND OUT MORE?



Interested

^{*}Subject to availability

^{**}Terms and conditions apply. Please refer to www.baileyofbristol.co.uk for more details

JOIN THE CLUB If you're already an owner.



The Bailey Owners Club is completely independent from Bailey of Bristol and is designed to help people get the best out of their Bailey caravan or motorhome. There are members all over the world and there's even a 'Little Bees' section for younger holidaymakers!

events and rallies across the UK, often at exclusive venues. Plus discounts on longer holidays in the UK and abroad, as well as online discounts at www.baileyparts.co.uk. You'll even have a unique chance to come and tour the Bailey factory to meet the people who created your motorhome.

